
# NEW PAD - FRY'S FOOD ANCHORED - IRVINGTON RD & CAMPBELL AVE | TUCSON, AZ



**ACRES:** ±0.57

**SQUARE FEET:** ±24,908

#### **ZONING:**

C-2 GENERAL COMMERCIAL ADDRESS: 2001 E IRVINGTON RD, TUCSON, AZ 85714

#### SUMMARY:

This Fry's anchored neighborhood center is located at the intersection of Irvington Road and Campbell Avenue with a daily traffic count of nearly 50,000 vehicles per day. The surrounding trade area boasts a population of over 95,000 residents and over 115,000 workers with an average annual household income over \$40,000.



2415 E Camelback Rd, Suite 900 Phoenix, Arizona, 85016 www.BarclayGroup.com Jim Gardner

# **OVERVIEW**

#### **TRAFFIC COUNTS**

Irvington Road:	± 26,792 VPD
Campbell Ave:	± 20,423 VPD
<b>Total Traffic:</b>	± 47,215 VPD

## **DEMOGRAPHICS**

# Average Household Income1 Mile3 Miles\$46,730\$43,009\$50,226

## **Total Population**

1 Mile	3 Miles	<b>5</b> Miles
17,390	95,460	215,051

## **Daytime Population**

1 Mile	<b>3</b> Miles	<b>5</b> Miles
15,745	116,910	286,060

## **Total Households**

1 Mile	3 Miles	5 Miles
5,599	29,442	70,756

## AVAILABLE

• PAD ± 24,908 SF, 0.57 AC

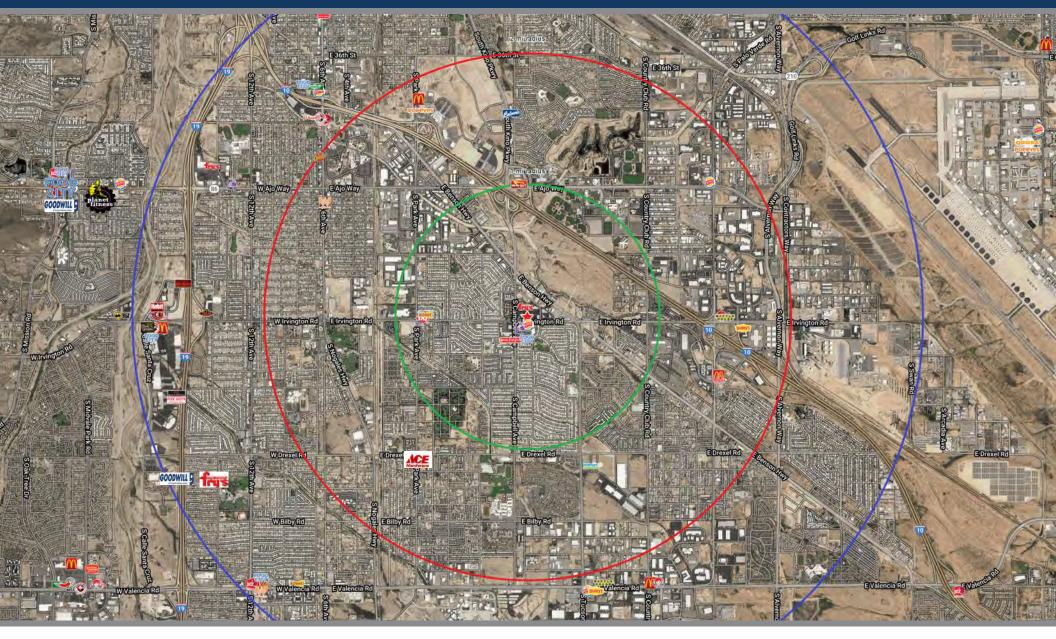




2415 E Camelback Rd, Suite 900 Phoenix, Arizona, 85016 www.BarclayGroup.com

#### Jim Gardner

# **AERIAL MAP**

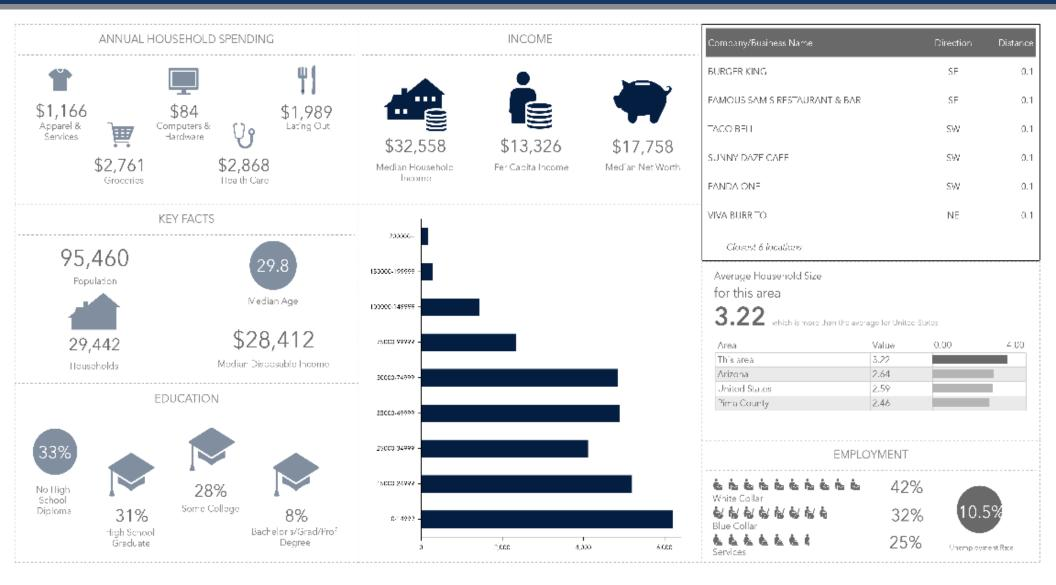




2415 E Camelback Rd, Suite 900 Phoenix, Arizona, 85016 www.BarclayGroup.com

#### Jim Gardner

# **DEMOGRAPHICS (3 MILES)**





2415 E Camelback Rd, Suite 900 Phoenix, Arizona, 85016 www.BarclayGroup.com

#### Jim Gardner