CITY GATE MARKETPLACE | GILBERT, AZ



ACRES:

 ± 19.00

SQUARE FEET:

 $\pm 163,182$

ZONING:

COMMERCIAL

ADDRESS:

SEC BASELINE AND HIGLEY ROADS GILBERT, ARIZONA

SUMMARY:

One block from the US 60 with high traffic flow of 35,396 VPD and 21,970 VPD at main intersection by center corner. High income area with 170,000 workforce within 10 min drive. 1 /2-mile from Banner Gateway Medical Center - 60 acre campus with 177 private rooms, nine operating suites, and an Emergency Department with 37 private treatment rooms. Ideal location for residents coming and going from commutes.

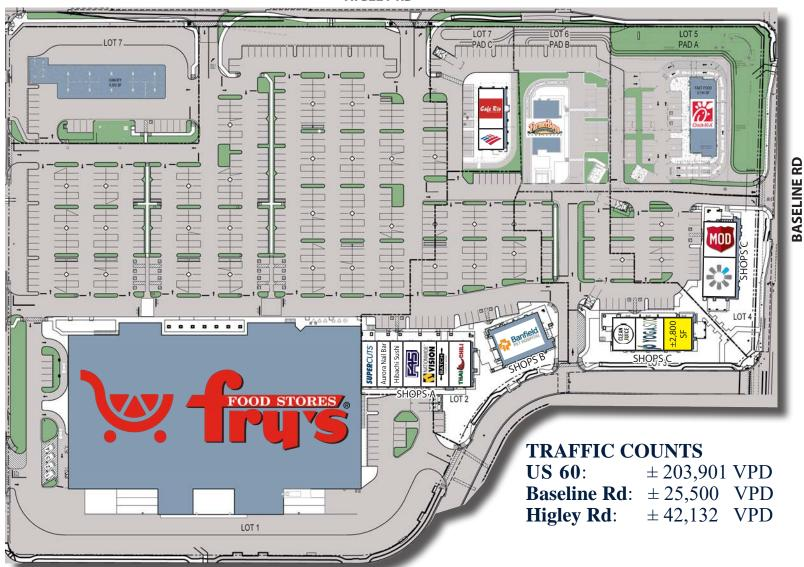


2415 E Camelback Rd, Suite 900 Phoenix, Arizona, 85016 www.BarclayGroup.com

Brett Sheets

OVERVIEW

HIGLEY RD







2415 E Camelback Rd, Suite 900 Phoenix, Arizona, 85016 www.BarclayGroup.com

Brett Sheets

AERIAL MAP



334,662



Population

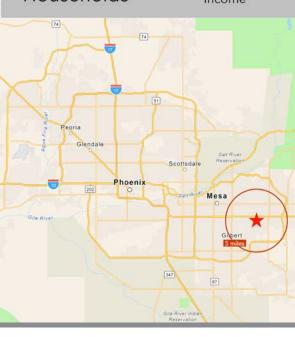
Median Age



\$101,359

127,687 Households

Average Household Income



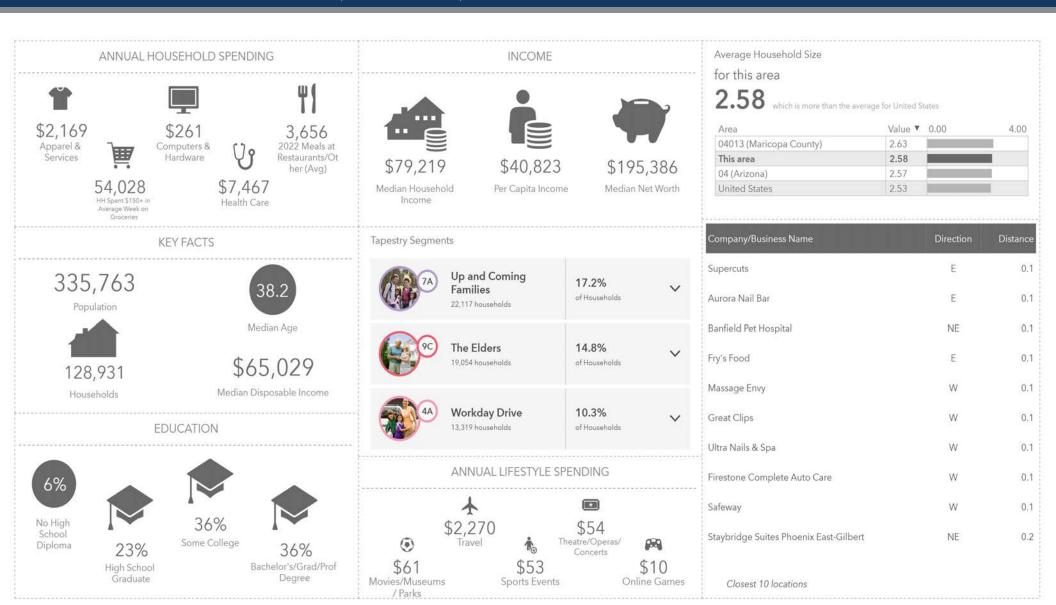




2415 E Camelback Rd, Suite 900 Phoenix, Arizona, 85016 www.BarclayGroup.com

Brett Sheets

DEMOGRAPHICS (5 MILES)





2415 E Camelback Rd, Suite 900 Phoenix, Arizona, 85016 www.BarclayGroup.com

Brett Sheets